

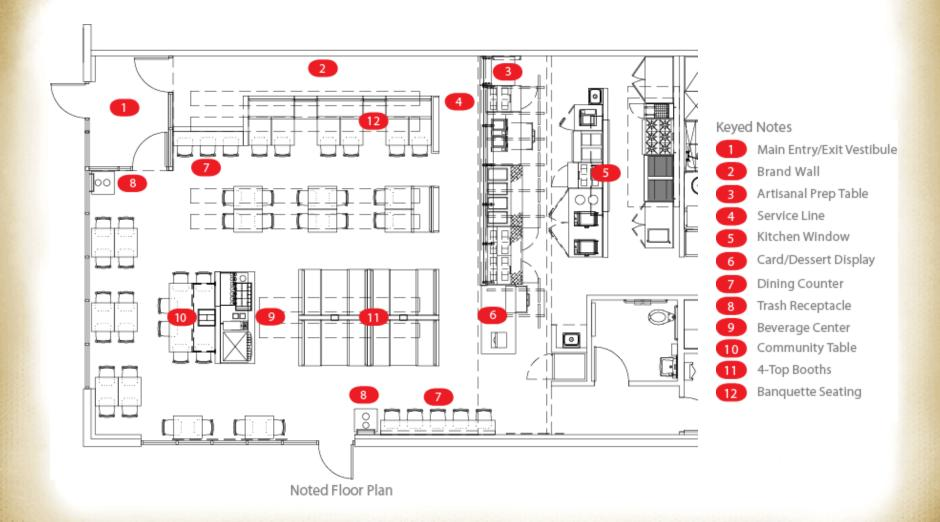
New Trade Dress - Outlined



- Noted Floor Plan (handout)
 - New design elements and locations
- Floor Finish Plan
 - New finishes and locations
- Reflected Ceiling Plan
 - New design elements and fixtures
- New Interior Elements, New & Updated Fixtures
 - Brand Wall
 - Service Line/Back Service Wall
 - Beverage Island/Community Table
 - Millwork
- Evolution of Signage

Noted Floor Plan





Floor Finish Plan




- 1. Vinyl wood plank
- 2. Porcelain tile

FLOOR FINISH PLAN









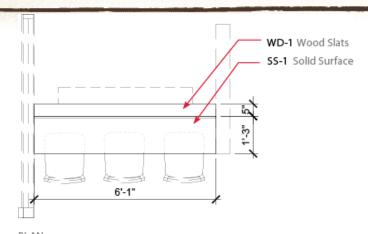
Reflected Ceiling Plan






Combi Fixture / Entry Dining Counter









FX-25 Entry Dining Counter



GX-2 Combi Fixture

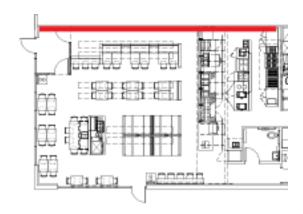
The Brand Wall











Menu Board System











Artisanal Prep Table / Spice Cabinet





FX-15 Artisanal Prep Table





FX-21 Spice Cabinet

Service Line / Island Wall









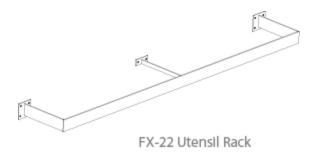


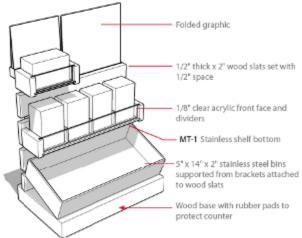
Utensil Rack / Card-Dessert Display











Dining Counter / Prata Display Shelf





FX-7 Dining Counter / Display Shelf





Community Board / Trash Receptacle





FX-17 Community Board





FX-13 Trash Receptacle

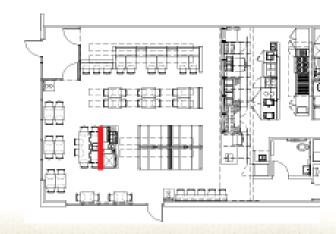
Beverage Island/Community Table







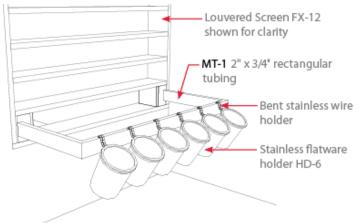




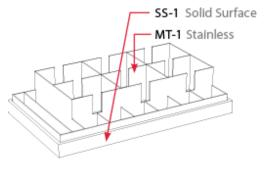
Fixtures at Soda Station



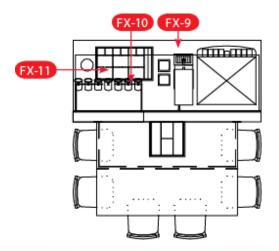




FX-10 Beverage Center Supply Rack



FX-11 Beverage Center Condiment Tray

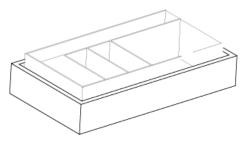


Fixture Plan Detail

Community Table Fixtures

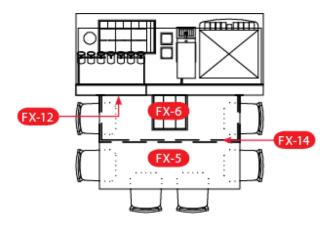







Removable metal tray in Solid Surface surround attached to countertop in field.

FX-6 Community Table Condiment Tray



Updated Booth Design











Tables / Chairs / Blinds











New Logo / Exterior Signage Evolution







Qdoba. MEXICAN GRILL









Other Uses of New Cactus Button / Logo





